### FBI Background Check Process

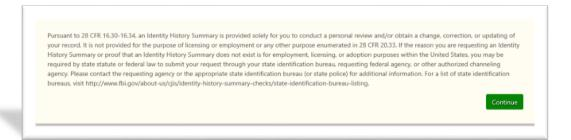
#### Log on to www.edo.cjis.gov



 Scroll down to the heading How to Submit a Request to enter your email address and begin the process. A notification will appear to prompt you to your email for further instructions.



- A personal PIN will be sent to the email address you provided.
- Once the email with the personal pin is received, the following link will appear along with Click here to access your request.
  - Select click here to proceed.
  - You will be returned to the FBI site.
  - A message about security will appear and require you to click on CONTINUE.

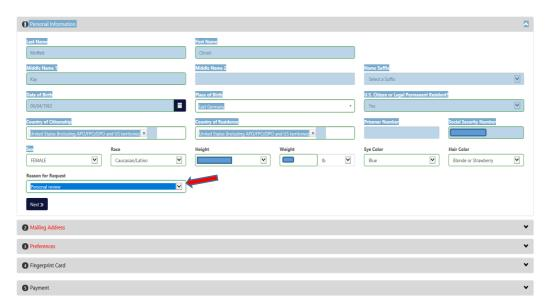


# FBI Background Check Process

o A warning will appear and you will be prompted to enter your PIN.

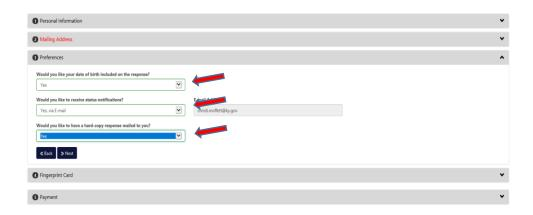


- o Enter your personal information.
- o When asked for Reason for Request select PERSONAL REVIEW.

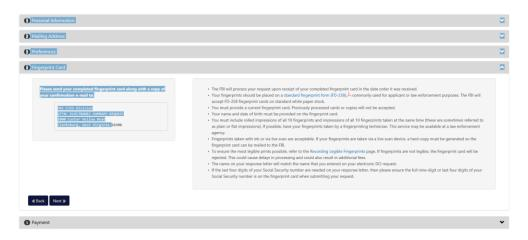


- Under Step 3 Preferences answer:
  - YES to date of birth on report;
  - YES to receive status notification via email;
  - YES you want a hard-copy mailed to you;
  - Click **NEXT**.

## FBI Background Check Process



Information regarding fingerprint cards will appear; click NEXT.



You will be prompted to Pay.gov to complete payment process of \$18.00.

We strongly recommend you obtain your fingerprints from local law enforcement agencies (police station, sheriff office, etc.).

Submit fingerprints to:

# FBI CJIS Division ATTN: ELECTRONIC SUMMARY REQUEST 1000 Custer Hollow Road Clarksburg, WV 26306

The report will be mailed to directly to the address you provide.

The original hard copy MUST accompany your KBHI license application.

This process can typically be completed within a week.